# **RS200/300 Electric Strike Installation Instructions**

The RS200/300 Electric Strike is surface mounted and designed with the strength and durability for use with rim exit devices with a 1/2" (RS200) or 3/4" (RS300) throw Pullman latchbolt. No cutting on the frame is required for installation. Unit is field selectable for fail-safe and fail-secure operation, and for 12 or 24VDC. The RS200 has a 1/2" (12.7mm) thick metal housing. The RS300 has a 3/4" (19mm) thick metal housing.

### Specifications

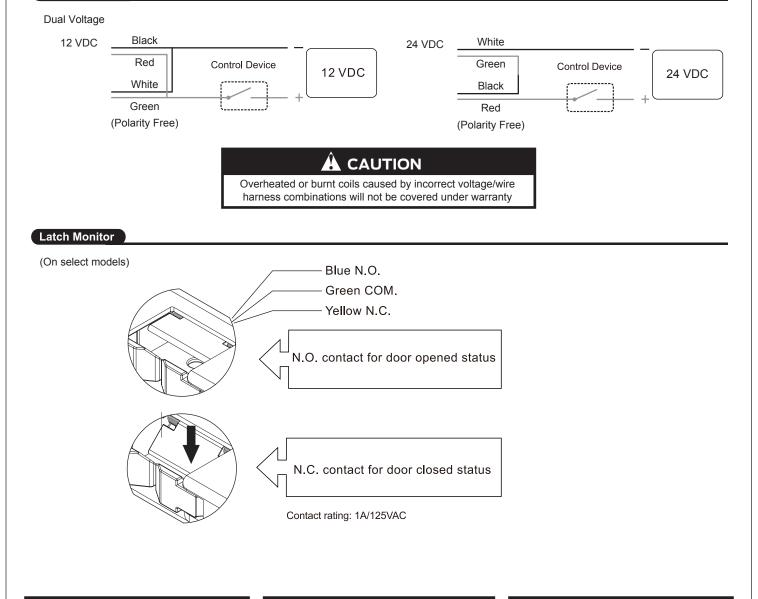
Operating Voltage	12/24VDC
Current Draw	540mA/12VDC, 270mA/24VDC
Operating Temperature	14°F to 120°F(-10°C~+49°C)
Static Strength	1500 lbs
Dynamic Strength	70 ft-lbs
Endurance Rating	250,000 cycles
Lock Mode	Field selectable fail-safe and fail-secure Non-fire rated model

#### Wiring Diagrams

#### UL Requirements

- The RS200/300 series is intended to be used with UL Listed Exit hardware
- The RS200/300 series shall not impair the intended operation of an emergency exit
- The RS200/300 series shall not impair the operation of panic hardware mounted on the door

UL294	Destructive Attack: Level I Line Security: Level I Standby Power: Level I Endurance: Level IV
-------	--



# 

Warnings indicate potentially hazardous conditions, which if not avoided or corrected, may cause death or serious injury.

## 

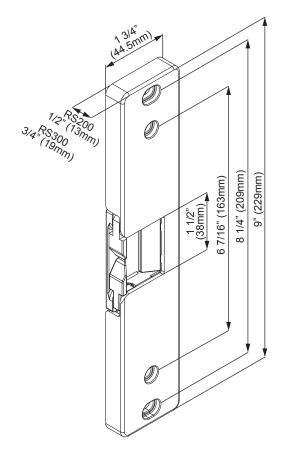
Cautions indicate potentially hazardous conditions, which if not avoided or corrected, may cause minor or moderate injury. Cautions may also warn against unsafe practices.

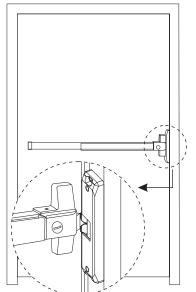
### NOTICE

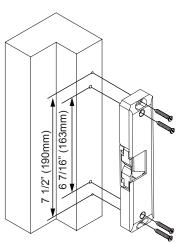
Notices indicate a condition that may cause equipment or property damage only.

### Surface Mount Installation

Frame application: Metal or Wood





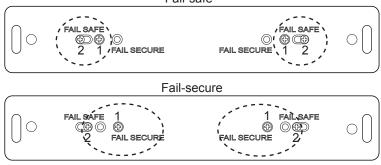


#### Changing Fail-safe/Fail-secure

Fail-secure (factory default) or fail-safe is field selectable for **NON-FIRE RATED MODELS ONLY** by changing position of screws as shown.

- 1. Loosen and remove the locking screw.
- 2. Loosen and move the sliding screw to the desired setting, and replace/retighten both screws.

Fail-safe



# For details regarding the limited warranty: Customer Service



1-877-671-7011 www.allegion.com/us



© Allegion 2017 47258561 Rev 11/17-b