WHY INDICATORS ARE IMPORTANT

Schools, universities, hospitals and other facilities face unprecedented challenges and must maintain code compliance while hardening security. Von Duprin° has developed indication solutions that support this by allowing the user to:

REMAIN ON THE SECURE SIDE OF THE DOOR





Quickly determine the status of the device from a distance



Comply with fire and life safety code requirements



Intuitively change the status of the device



TYPES OF INDICATORS



□ UNLOCKED

STATUS

Von Duprin status indicators aid lockdown procedures by providing visual verification of the status of the door from the interior.

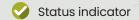


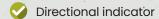
DIRECTIONAL

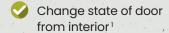
Von Duprin directional indicators aid the user in determining which way the key or thumb turn must be rotated to secure the opening.

VON DUPRIN SOLUTIONS

EMERGENCY SECURE LOCKDOWN (ESL)









DOGGING SECURITY INDICATORS (CDSI/HDSI)

Status indicator

Directional indicator

Change state of door from interior²



DOUBLE CYLINDER (-2)

Status indicator

Directional indicator

Change state of door from interior³



SECURITY INDICATOR WITH DOUBLE CYLINDER (-2SI)

Status indicator

Directional indicator

Change state of door from interior



Standard mechanical dogging and undogging operation of the controls external trim