

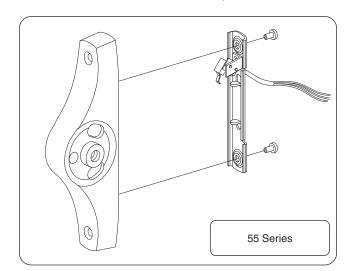
RX Switch Kit

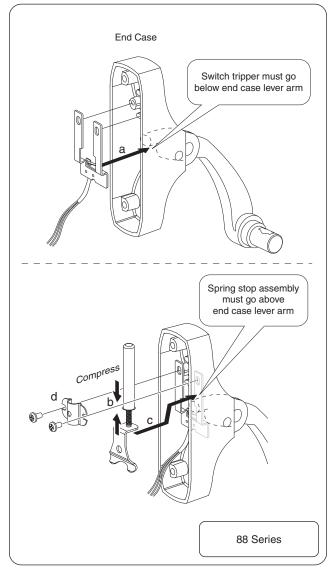
VON DUPRIN

ININST.1124

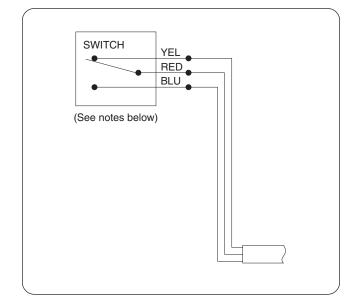
For 55 and 88 Series Exit Devices

1 Install RX Switch for 55 or 88 Series, as shown





Wire RX Switch



Notes

- The switch function is shown with the latchbolt extended and the crossbar not depressed.
- The crossbar monitor switch is activated whenever the crossbar is depressed.
- The Von Duprin EPT-10 power transfer or electric hinge or door loop is required to transfer the wiring from the door to the frame.
- Connect power transfer wires and cable wires with pigtail splices. Unused wires should be cut off or insulated.

