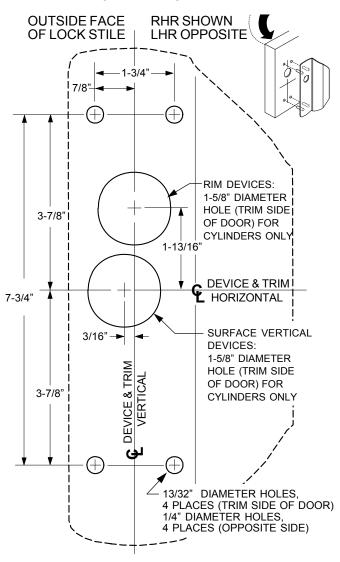


VR810/VR814 VANDAL RESISTANT TRIM



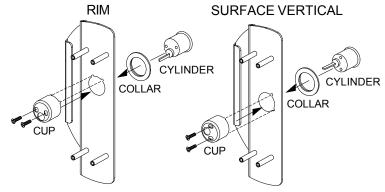
Installation Instructions for use with XX and 18 Monarch rim and surface vertical exit devices

- PREPARE PUSH SIDE OF DOOR FOR EXIT DEVICE. SEE EXIT DEVICE INSTRUCTIONS FOR PREPARATION.
- PREPARE PULL SIDE OF DOOR FOR TRIM.
 - (A) TRANSFER VERTICAL AND HORIZONTAL DEVICE CENTER LINES FROM PUSH SIDE OF DOOR TO PULL SIDE.
 - (B) LOCATE AND PREPARE ALL HOLES AS INDICATED BELOW.

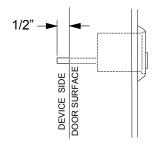


IF USING A CYLINDER:

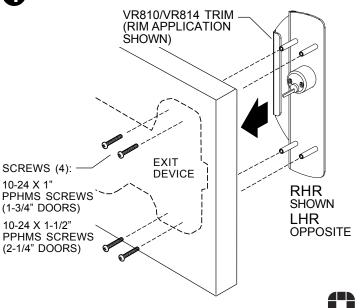
(A) SECURE CYLINDER TO TRIM.



B PLACE TRIM ON DOOR AND CUT CYLINDER TAILPIECE SO IT PROJECTS 1/2" OUT OF DOOR.



INSTALL EXIT DEVICE AND TRIM.



ALLEGION