

## Configuring the ALX Series lock

## Using kits to build a lock to suit your needs anytime

1 Start with chassis

**Available in all finishes:** 605, 606, 612, 613, 619, 622, 625, 626, or 643E (Rhodes rose and ANSI strike only)



## 3 Select levers Inside

Outside

## 4 Add cylinder

**Backset options:** 2 <sup>3</sup>/<sub>8</sub>" or 2 <sup>3</sup>/<sub>4</sub>"

Finish options: All

Finish options: All
Design options:

Function or core	<b>ATH</b> Athens	<b>BRK</b> Boardwalk	<b>BRW</b> Broadway	<b>LAT</b> Latitude	<b>LON</b> Longitude	RHO Rhodes	 	
Closed, Button, KIL								•
FSIC, SFIC								
L-SAR, L-CO6, J-SAR, J-CO6								
I_CO7	·							

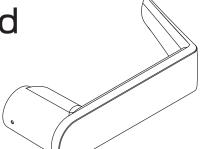
Finish options: **606** - for 605, 606, 612 **622** - for 622, **626** - for 619, 625, 626 **643e** - for 613, 626

Note: Cylinders are sold separately. Specify finish when ordering.

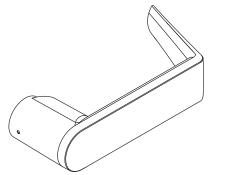
10 Passage



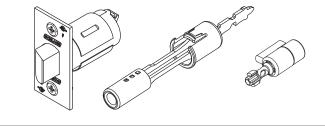
**CL** Closed



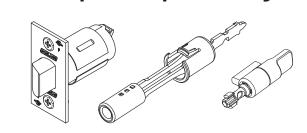
**CL** Closed



40 Bath/bedroom privacy

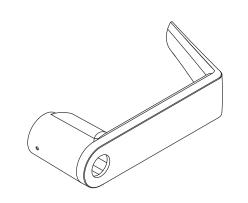


**44** Hospital privacy



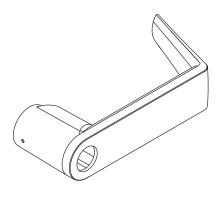
**BT** Button

Note: button hole is slightly smaller than a KIL hole.



**KIL** Schlage Key-in-lever

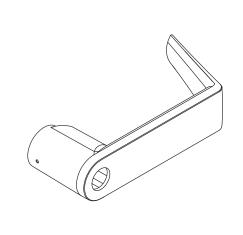
Note: Also used for coin turn and hospital emergency turn.



50 Entrance/office



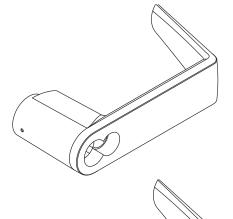
**BT** Button



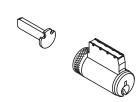
**KIL** Schlage L-SAR fits Sargent 10L and 11L L-CO6 fits Corbin 2000



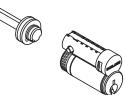
**FSIC** Schlage J-SAR fits Sargent 6300 **J-CO6** fits Corbin 8000 **J-CO7** fits Corbin 8000-7



**KIL** Schlage

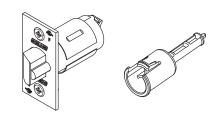


**FSIC** Schlage

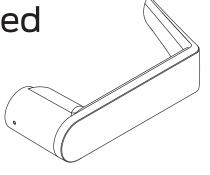


80 Storeroom

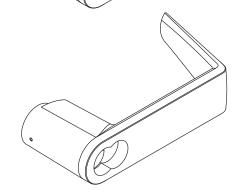
**53** Entrance



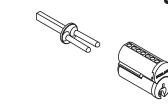
**CL** Closed



**SFIC** 

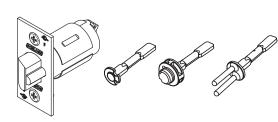


**SFIC** Schlage

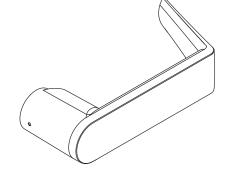


See chart below for ordering proper cylinder and tailpiece combinations.

**70** Classroom



**CL** Closed



Schlage

KIL **FSIC** 

**SFIC** 

Schlage

KIL **FSIC SFIC** 







Note: All tailpiece options are provided in the function kit for 70 Classroom function.

Conventional KIL					
Cylinder mechanism	Cylinder and tailpiece	Tailpiece only	Functions	Pins	
Standard pin and tumbler	21-020	A700-031	50, 53, 80	5, 6	
Standard pirrand torribter	23-195	47270197	70	J, U 	
SL cylinder (restricted Everest 29R and Everest B	91-018	N523-022	50, 53, 80	7	
only)	91-118	47270197	70	/	
Drimus	20-765	N523-022	50, 53, 80	6	
Primus	20-685	47270197	70		
Primus UL 437	20-565	A700-031	50, 53, 80	6	
(UL listed high security)	20-566	47270197	70		
SL Primus XP	91-718-XP	N523-022	50, 53, 80		
(restricted Everest 29R and Everest B only)	91-118-XP	47270197	70	7	
Primus XP	20-765-XP	N523-022	50, 53, 80	6	
	20-685-XP	47270197	70	6	
Primus XP UL 437 (UL listed high security)	20-565-XP	N523-022	50, 53, 80	6	
	20-566-XP	47270197	70		

Interchangeable cores					
Cylinder mechanism	Cylinder only	Tailpiece only	Functions	Pins	
FSIC pin and tumbler	23-030	N523-127	50, 53, 80	6	
		47269168	70		
FSIC SL cylinder (restricted Everest 29R and	91-161	N523-127	50, 53, 80	7	
Everest B only)	91-101	47269168	70		
FSIC Primus	20-740	N523-127	50, 53, 80	6	
FSIC Primus		47269168	70		
FSIC SL Primus XP (restricted Everest 29R and Everest B only)	91-861	N523-127	50, 53, 80	7	
		47269168	70	/	
FSIC refundable construction core – color coded	23-030-ICX	N523-127	50, 53, 80	<u> </u>	
		47269168	70	6	
SFIC combinated Everest 29 R family keyway	80-037	N523-091	50, 53, 80	7	
		47269620	70		
SFIC refundable construction	00 035	N523-091	50, 53, 80	7	
core – color coded	80-035	47269620	70	7	

Less cylinder options				
Cylinder type	Made to fit	Tailpiece	Functions	
L-SAR	Sargent 10L and 11L 6-pin KIL	09-060	50, 53, 80	
L-CO6	Corbin 2000, 6-pin KIL	10-140	50, 53, 80	
J-SAR	Sargent 6300, 6-pin FSIC	09-063	50, 53, 80	
J-C06	Corbin 8000, 6-pin FSIC	09-062	50, 53, 80	
J-CO7	Corbin 8000-7, 7-pin FSIC	10-141	50, 53, 80	

